2021EADASurvey

Institution: (134608) User ID: E1346081

ScreeningQuestions

Please answer these questions carefully	as your responses will determine	which subsequent data entry	screensare appropriate
for your institution.			

for your ins	stitution.
1. How w	ill you report Operating (Game-day) Expenses?
•	By Team-selected O Per Participant
2. Select	the type of varsity sports teams at your institution.
~	Men'sTeams - selected
~	Women'sTeams-selected
	Coed Teams
3. Do any	of your teams have assistant coaches?
	Yes
	✓ Men'sTeams - selected
	Women'sTeams - selected
	□ Coed Teams

* If you indicated in the caveat box that your other sports are Dancing and/or Cheerleading, please specify in the	caveat box that these are
competitive varsity teams (i.e., not pep squads).	

- If you save the data on this screen, then return to the screen to make changes, note the following:

 1) If you select an additional team remember to include associated data for that sport on subsequent screens;
- 2) If you

CAVEAT

Head Coaches Men's Teams

For each men's team, indicate whether the head coach is male or female, was assigned to the team on a full-time or part-time basis, and whether the coach was employed by the institution on a full-time basis or on a part-time or volunteer basis, by entering a 1 in the appropriate Àeld.

The Swimming and Diving (combined) Àeldsallow up to 2 head coaches. The Track and Field and Cross & R X Q VF R P E L Q H QDSO/OXRSZ/ R

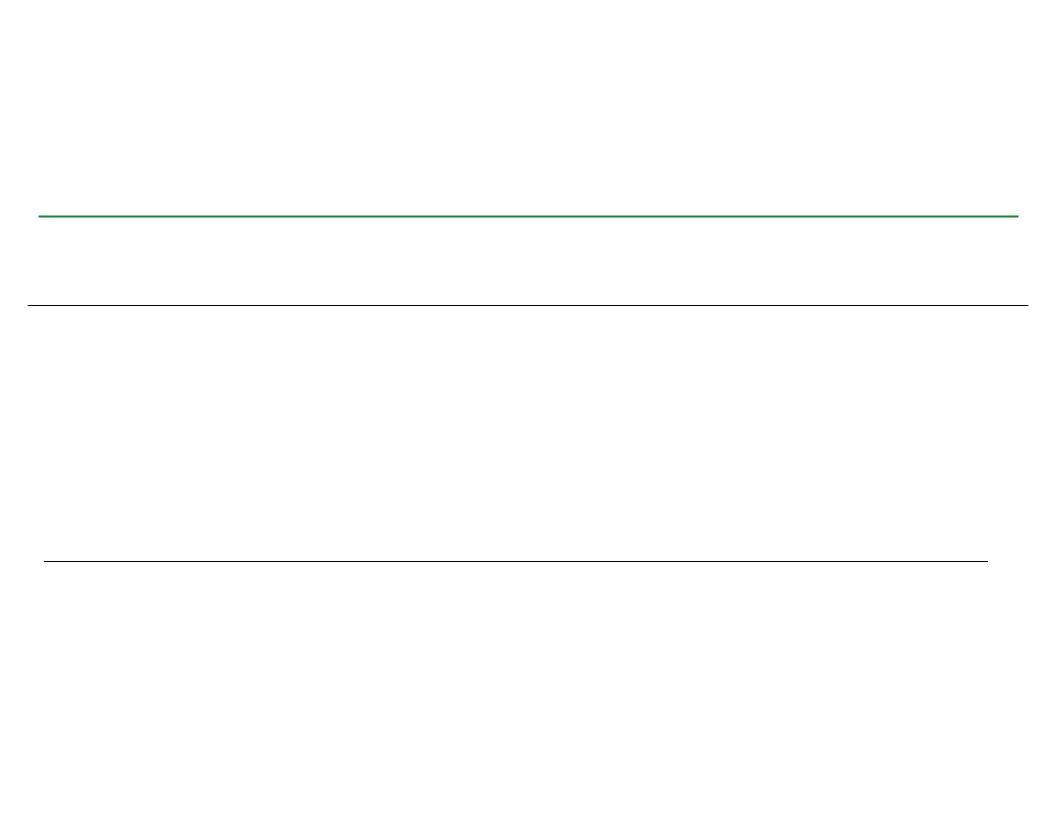
Male Head Coaches

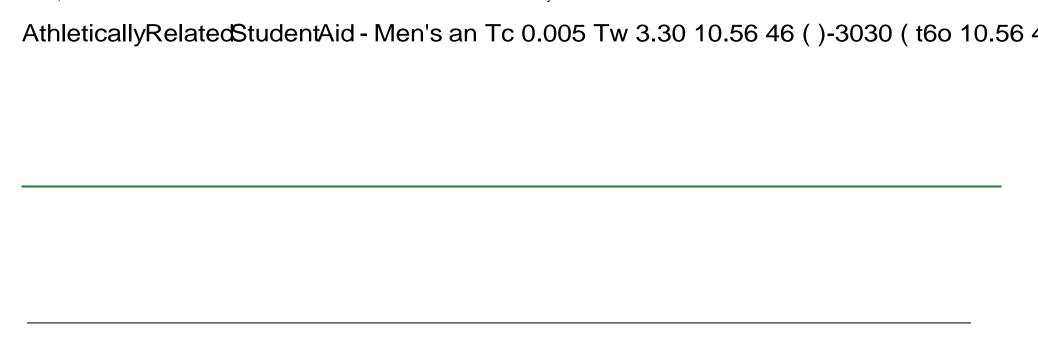
Female Head Coaad w

Varsity Teams									
Baseball		1	1						1
Basketball		1	1						1
Swimming and Diving (combined)		1	1						1
Coaching Position Tota Is	0	3	3	0	0	0	0	0	3

Head Coaches' SalarieMen'sandWomen'sTeams

Enter only salaries and bonuses that your institution	pays head coaches as compensation for coachin	ng. ar1044y.2Er0.1-5.9 (nhg3r((1044)-2290.4a05 Tc 0	Tw 2.4
			_





Operating (GameDay) Expenses Men's and Women's Teams by Team

Operating expenses are all expenses an institution incurs attributable to home, away, and neutral -T2


Note: This screen is for game-day expenses only.

Total Expenses Men's and Women's Teams

Enter all expenses attributable to intercollegiate athletic activities. This includes appearance guarantees and options, athletically related student aid, contract services, equipment, fundraising activities, operating expenses, promotional activities, recruiting expenses, salaries and E H Q H ALPAPANES, travel, and any other expenses attributable to intercollegiate athletic activities.

Report actual numbers, not budgeted or estimated numbers. Please do not round beyond the next dollar.

Varsity Teams	Men's Teams	Women's Teams	Total
Basketball	Men 278,662	Women 247,051	Total 525,713
Baseball	Men 319,841		Total 319,841
Softball		Women 339,641	339,641
Swimming and Diving (combined)	Men 257,557	Women 231,165	488,722
Volleyball		Women 262,757	262,757
Total Expensesof all Sports, Except Football and Basketball, Combined	Men 577,398	Women 833,563	1,410,961
Total ExpensesMen'sand Women'sTeams	Men 856,060	Women 1,080,614	1,936,674
Not Allocated by Gender/Sport (Expenses not attributable to a particular sport or sports)			341,262
Grand Total Expenses			2,277,936



To return to a data entry screen, click on the linvis/701.1501501.2000g5512084(dv 0 0 10 0 10...916.7 (he)]Tc 0.813 0w 10.56 0 0 10.m (4.7 (o)]TJ 0 .5 h.8 (r2Q q 29.4 .76 4 rg.81

SupplementalInformation (optional)

This screen may be used to help the reader better understand the data you have provided, or to help a prospective student -athlete make an informed choice of an athletics program.